

INDEX PAGE

SLIDE 03	01	BACKGROUND AND OVERVIEW
SLIDE 05	02	METHODOLOGY
SLIDE 10	03	DEMOGRAPHICS
SLIDE 14	04	REPORT SUMMARY
SLIDE 18	05	PERCEPTIONS OF TROPHY HUNTING
SLIDE 34	06	PERCEPTIONS OF CANNED LION HUNTING
SLIDE 37	07	PERCEPTIONS OF EXPORT HUNTING QUOTAS
SLIDE 44	08	CONCLUSIONS
		ipsos .

BACKGROUND AND OBJECTIVES



BACKGROUND AND CONTEXT

BACKROUND

Humane Society International ("HSI") is a global animal protection organisation that works to protect all animals, including animals in laboratories, farm animals, companion animals and wildlife. HSI is dedicated to protecting wildlife from cruelty, exploitation, conflict with humans and loss of habitat through, amongst other things, promoting its protection and preservation at an individual, species and population level, and opposing its commodification. In 2018, HSI commissioned Ipsos to conduct a quantitative SMS-based survey exploring the views of canned hunting.

The 2020 survey adopted a face-to-face, nationally representative approach providing a more robust, nationally representative view of South Africans' opinions towards lion engagement activities and opinions about conservation.

In 2022, the same survey approach was adopted using Ipsos' national Khayabus survey, with some question changes being made to the survey.

Research Objectives

This year, the survey aimed to:

- Measure the level of opposition to or support for trophy hunting and canned lion hunting
- Determine opposition to or support for trophy hunting across different animal species, and
- Understand perceptions towards specific export trophy hunting quotas.



METHODOLOGY







IPSOS OMNIBUS OFFERING: THE KHAYABUS

What is an omnibus:

A cost effective quantitative methodology that provides you access to a nationally representative sample of adult South Africans.



Nationally representative Inclusive of metropolitan areas, cities, large towns, small towns, villages and rural areas.



Sampling
Stratified random probability sampling



Respondent profile
South Africans 15 years and older
Data weighted and projected to
latest Census/ Mid-Year Estimates





HOW IT WORKS

Questionnaire

translation

Afrikaans

isiZulu

isiXhosa

Sepedi

Sesotho

Setswana

Client A Questions Client B Questions Client C Questions

Nationally Representative

n=3,599

Ipsos iField

Automatic data validation

Random voice recording

Questionnaire

scripting

· Automatic routing

GPS tracking



Fieldwork

Computer Assisted Personal Interviews In-Home

- 10% back-checking in-field
- 10% telephonic backchecking

Data weighted and project

- South African population 15 years and older
- Latest Census projection data



Processing





• 1:4 supervising in-field





Client A Data & Presentation

Fieldwork period: 14th of May – 3rd of July 2022.



KHAYABUS: STRATIFIED RANDOM PROBABILITY SAMPLING



Stratification

- · Stratification according to province
- Geo-type (e.g. metro, small village, etc)
- Male/Female



Maps and Starting Points

- Small area maps generated, and a random starting point selected making use of our in-house GIS system
- Six interviews to be conducted per sampling point



Respondent Selection

- Kish Grid methodology respondent selection
- All household members older than 15 years listed from oldest to youngest
- Computer automatically selects the intended respondent based on number of household members and questionnaire number











Selection of Sampling Units

 Primary sampling units (small areas) randomly selected using probability sampling proportionate to size



Household Selection

- Random walk from selected
 starting point
- Select dwelling:
 - Listing of all households identified living on the dwelling
- Household randomly selected



Data Weighting

- Data to be weighted to the South African population 15 years and older
- Latest census figures and official mid-year estimates



UNDERSTANDING THE SLIDES

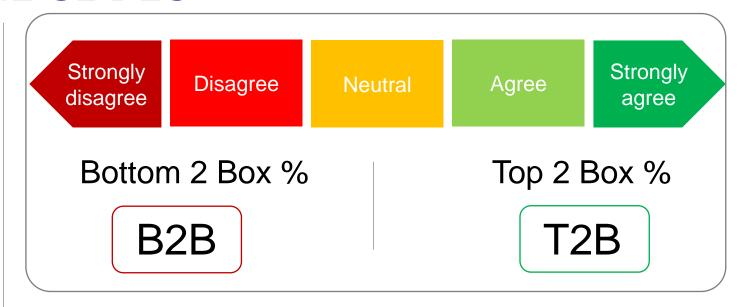
OMO One Mention Only (answers will add up to 100%)

MMP Multiple Mention
(answers will add up to over 100%)

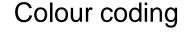
n Sample size

N Weighted sample size

Based on different methodologies implemented between 2018 and 2020 differences in results should be interpreted with caution



- Significantly lower than previous wave at a 95% confidence level
- Significantly higher than previous wave at a 95% confidence level







2020

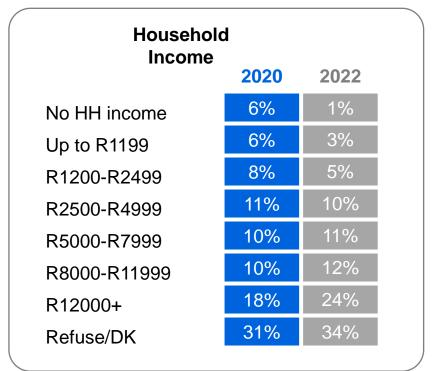


2022

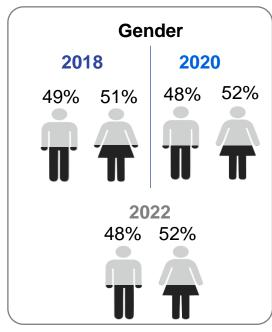






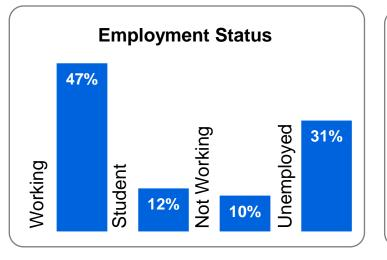


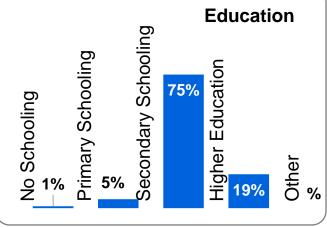
Marital Status	2020	2022
Single	59%	60%
Married	25%	24%
Living Together	7%	9%
Widowed	6%	4%
Divorced	2%	2%
Separated	1%	1%
Separated	1%	1%



Age	2018	2020	2022
15-17	0%	4%	5%
18-24	19%	19%	19%
25-34	25%	27%	27%
35-49	26%	28%	30%
50+	30%	22%	19%

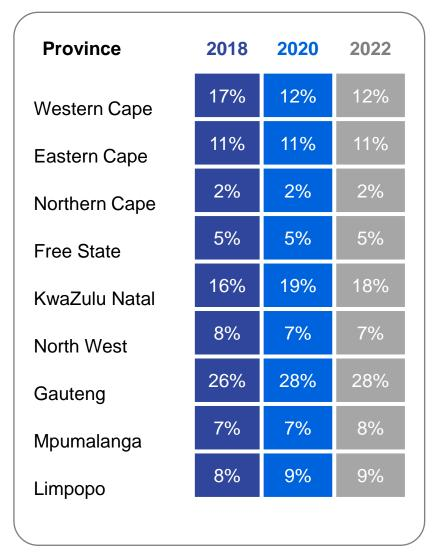
Home Language	2020	2022
isiZulu	22%	22%
isiXhosa	15%	15%
Afrikaans	15%	15%
English	12%	12%
Sepedi	9%	9%
Setswana	8%	8%
Sesotho	8%	8%
Xitsonga	4%	4%
siSwati	2%	2%
Tshivenda	2%	2%
isiNdebele	2%	2%
Other	1%	1%

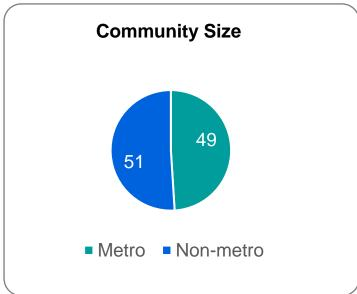


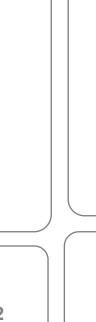


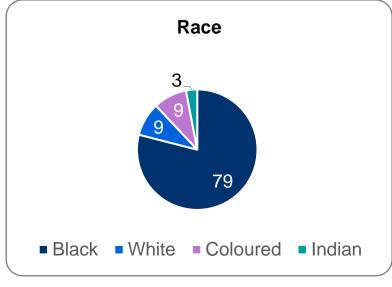
n=1,264 n=3,599 n=3,599

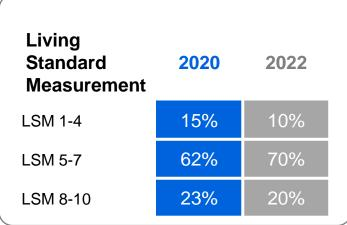


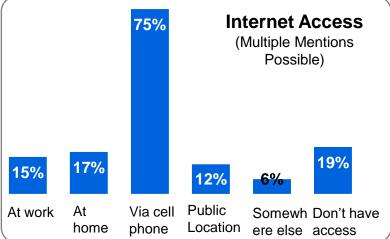










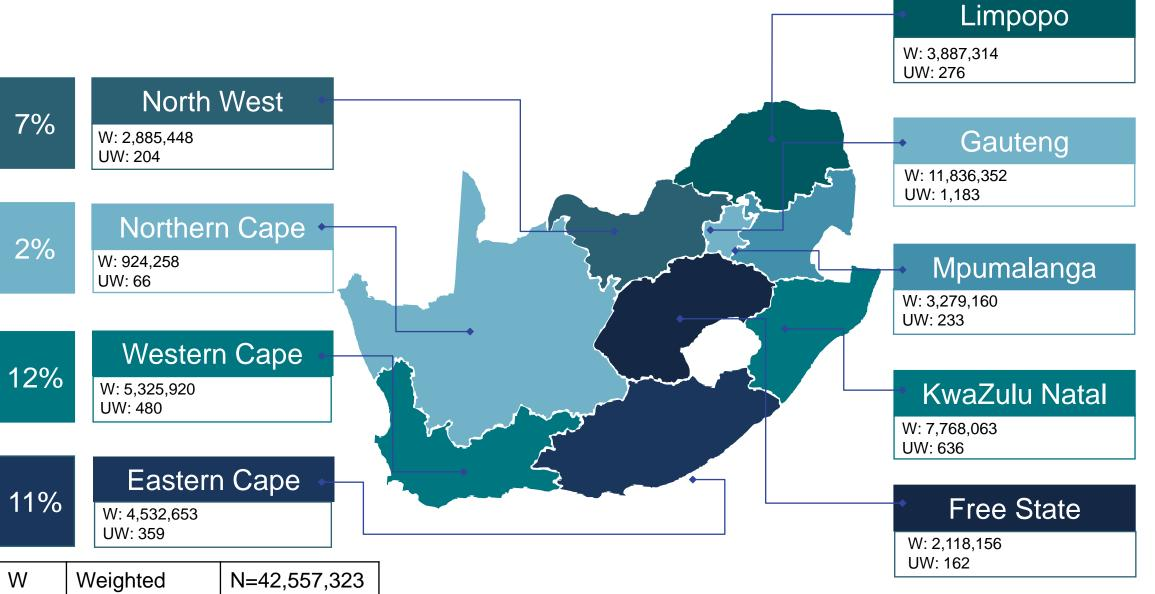




UW

Unweighted

n=3,599



9%

28%

8%

18%



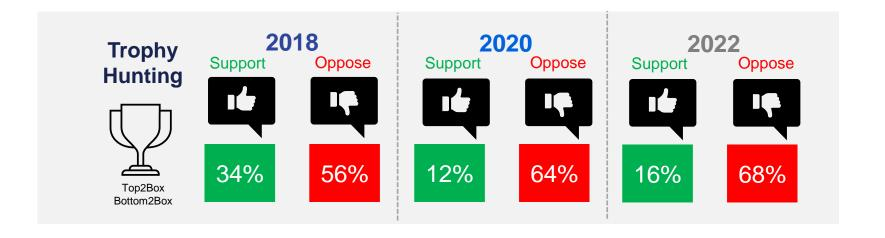


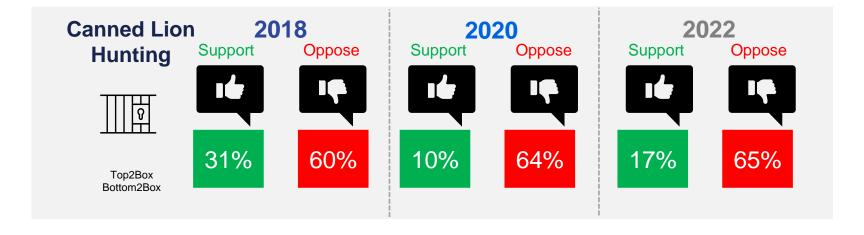
REPORT SUMMARY





REPORT SUMMARY (1/3)





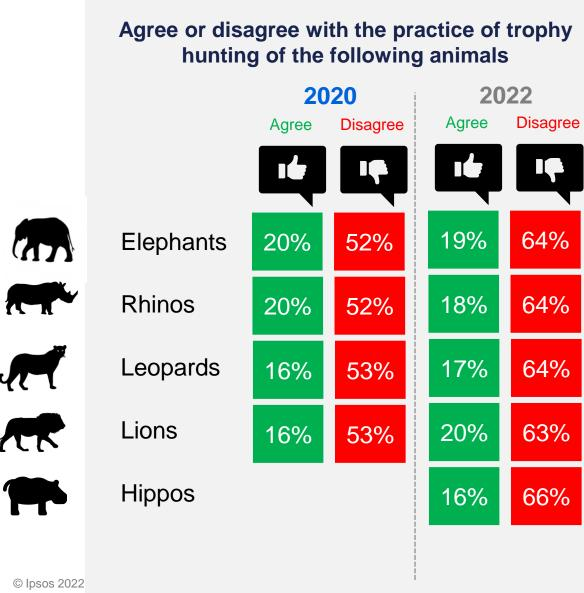
n=1,264

n=3,599

n=3,599



REPORT SUMMARY (2/3)





12%

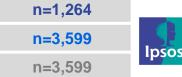
16%

59%

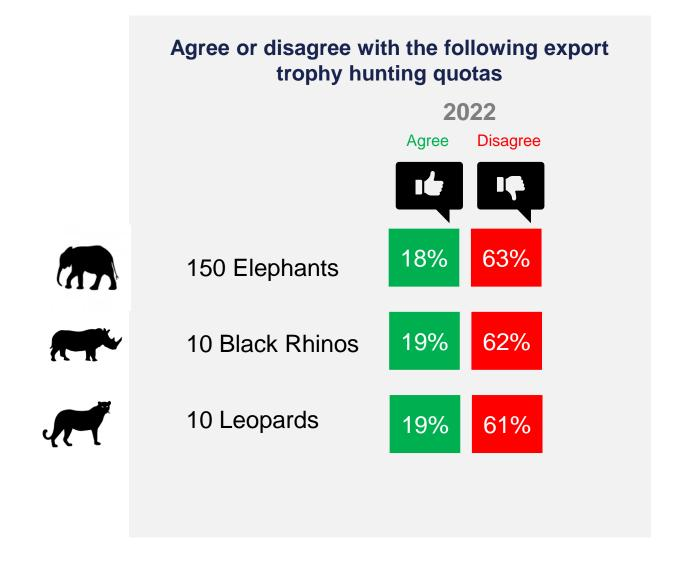
64%

2020

2022



REPORT SUMMARY (3/3)





PERCEPTIONS OF TROPHY HUNTING





SUPPORT/OPPOSE TROPHY HUNTING

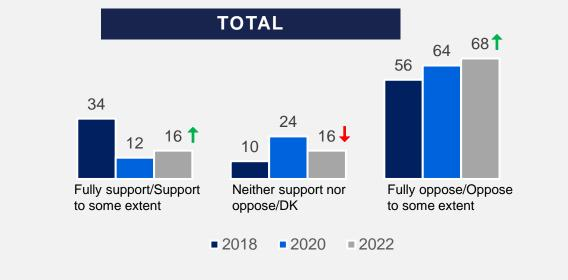
 Sample Size
 2018
 2020
 2022

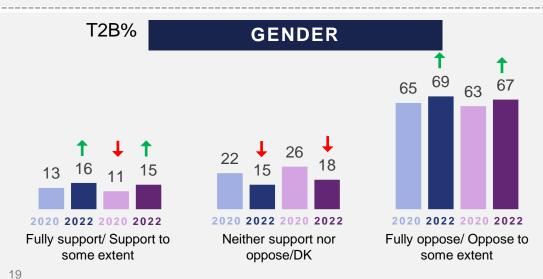
 N
 N/A
 40,672,411
 42,557,323

 n
 1,264
 3,599
 3,599

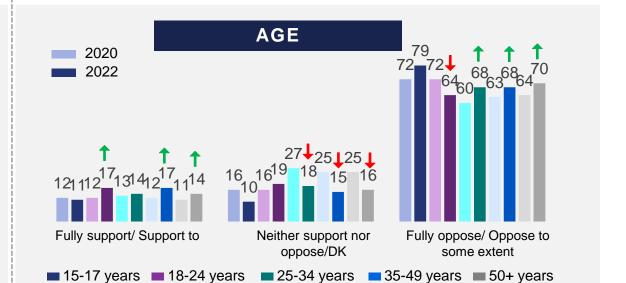
↑ Usignificantly higher/lower than previous wave at a 95% confidence level

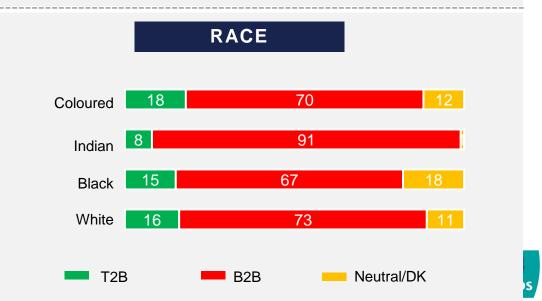






Male



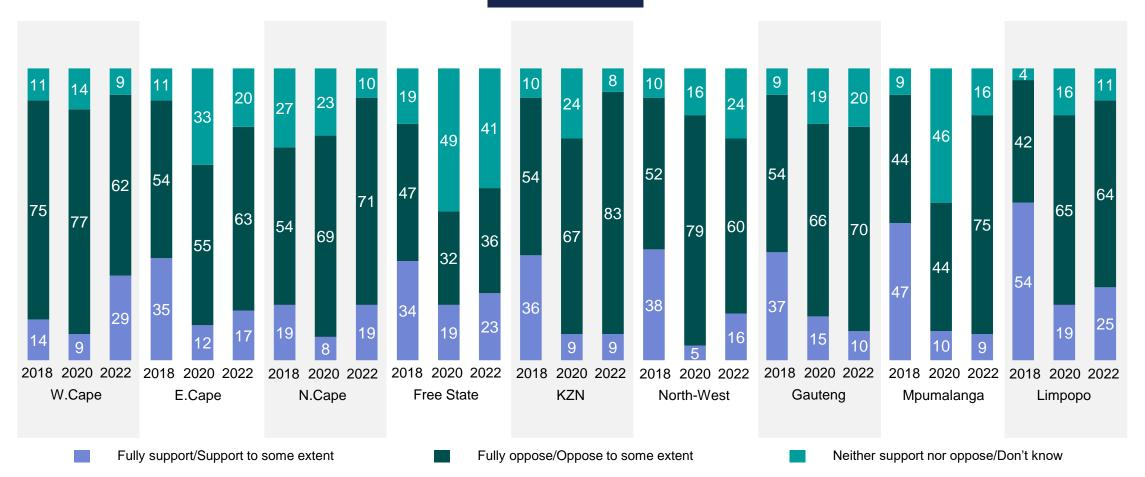


Female

SUPPORT/OPPOSE TROPHY HUNTING

Sample Size	2018	2020	2022
N	N/A	40,672,411	42,557,323
n	1.264	3.599	3.599

PROVINCE





Sample Size	2018	2020
N	N/A	40 672 411
n	1264	3599

TROPHY HUNTING - SUMMARY

Level of support for trophy hunting of individual animals remains similar to 2020, but opposition has grown across the board.

	Elepl	nants	Rhi	nos	Leop	ards	Lic	ns	Hippos	Black	Rhino	Gira	affes
	2020	2022	2020	2022	2020	2022	2020	2022	2022	2020	2022	2020	2022
T2B	20%	19%	20%	18%	16%	17%	16%	20%	16%	12%	16%	12%	16%
B2B	52%	64%	52%	64%	53%	64%	53%	63%	66%	59%	64%	60%	67%
■ Do	on't know		Strong	ıly Disagr	ee	■ Disa	agree	= 1	Neutral	■ Agre	e	■ Strongly a	agree
20	7	19	9	6	20	7	19	7	7	17	5	16	5
35	42	35		41	36	41	36	41	42	49	52	51	55
16 9 12 8	22 10 11 8	16 10 12 8	2	23 11 11 8	17 11 9 7	2311117	17 11 10 7	10 12 8	11	10 12 6 6	12 15 8 8	8 13 6 6	12 13 7 8
2020 Ele	2022 ephants	202	20 2 Rhind		2020 Leop	2022 pards	2020	202 Lions	22 2022 Hippo		2022 ack Rhino	2020 Gii	2022 raffes



TROPHY HUNTING OF GIRAFFES

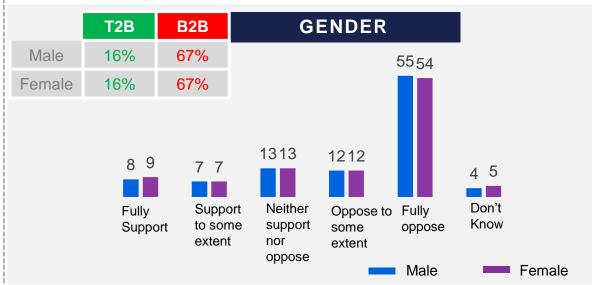
 Sample Size
 2020
 2022

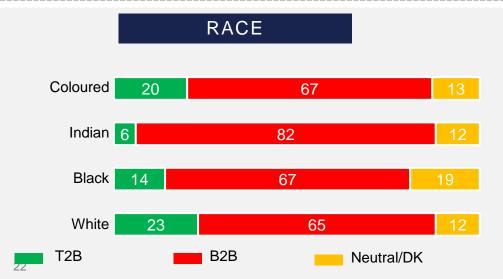
 N
 40,672,411
 42,557,323

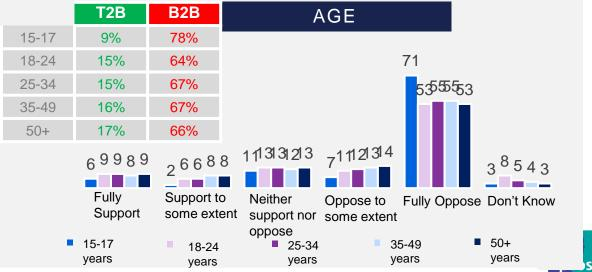
 n
 3,599
 3,599

Both opposition to and support of hunting of giraffes appears to have increased to some extent. Opposition to trophy hunting of giraffes is particularly high among the 15-17 age group.







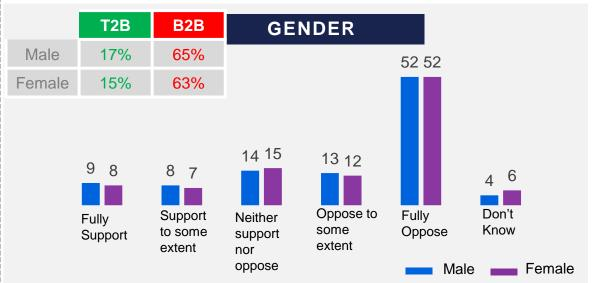


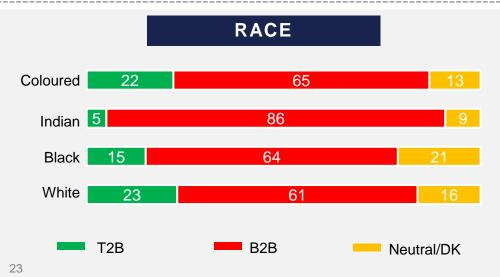
Sample Size 2020 2022 N 40,672,411 42,557,323 n 3,599 3,599

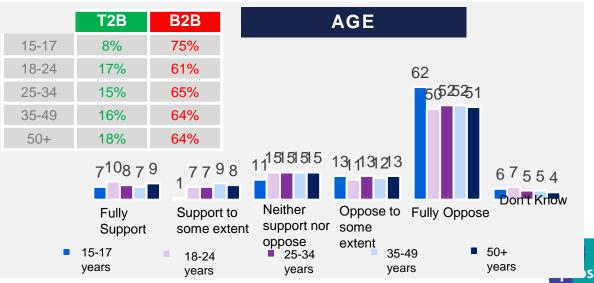
TROPHY HUNTING OF BLACK RHINO

The black rhino has been classified as a critically endangered species since 1996 on the International Union for Conservation of Nature Red List of Threatened Species









QA13. On a scale of 1 to 5, where 5 is fully support, 4 is support to some extent, 3 is neither support nor oppose, 2 is oppose to some extent and 1 is fully oppose, how strongly do you support or oppose South Africa allowing black rhinos to be trophy hunted?

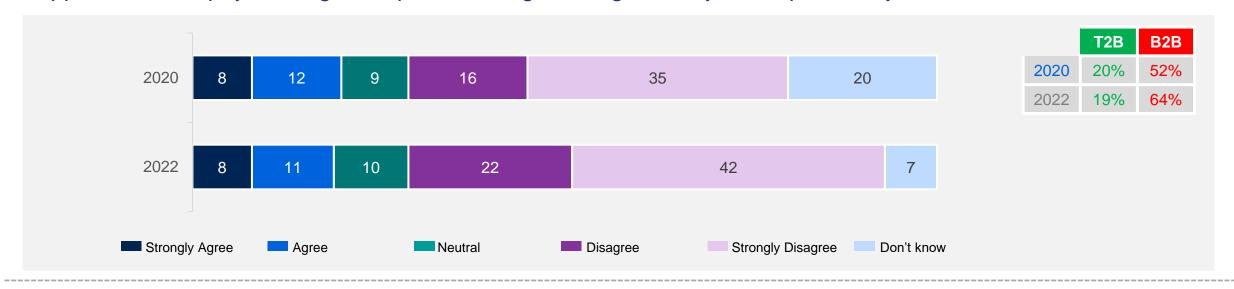
TROPHY HUNTING OF ELEPHANTS (1/2)

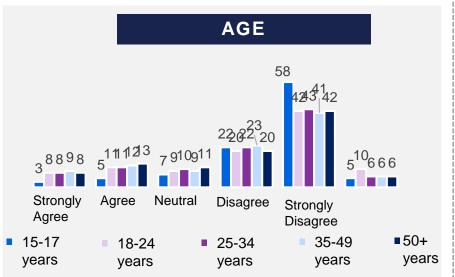
 Sample Size
 2020
 2022

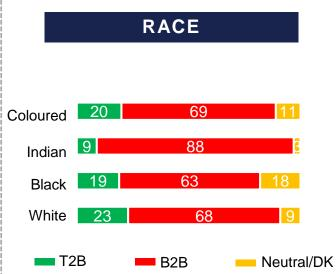
 N
 40,672,411
 42,557,323

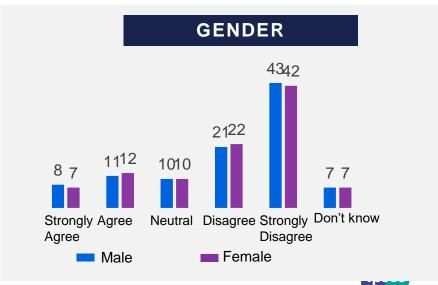
 n
 3,599
 3,599

Opposition to trophy hunting of elephants has grown significantly in the past two years.











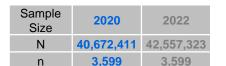
Sample Size	2020	2022
N	40,672,411	42,557,323
n	3.599	3.599

Opposition to the hunting of elephants is significantly lower in the Free State than in other provinces.

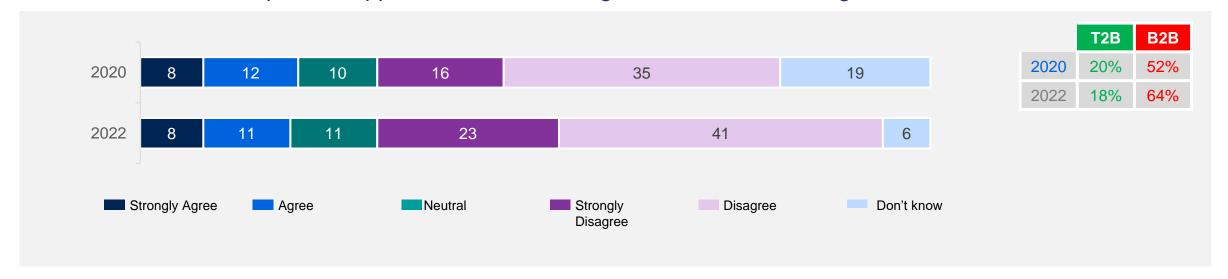
PROVINCE 2020 2022 2020 2022 2020 2022 2020 2022 2020 2022 2020 2022 2020 2022 2020 2022 2020 2022 W.Cape E.Cape N.Cape Free State **KZN** North West Limpopo Gauteng Mpumalanga ■ Don't know Strongly Disagree Disagree Neutral Strongly Agree Agree

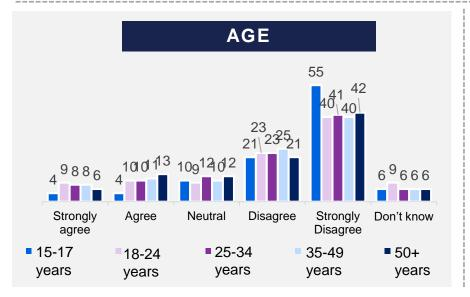


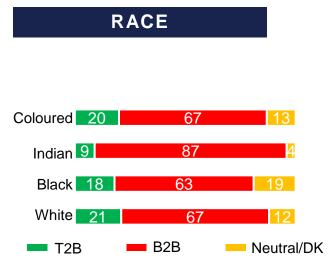
TROPHY HUNTING OF RHINOS (1/2)

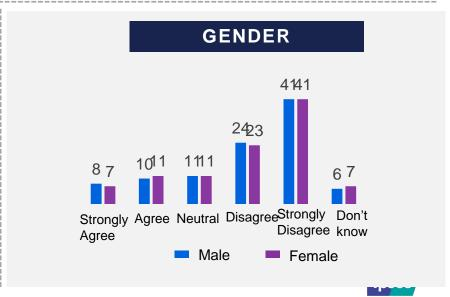


As is the case with elephants, opposition to the hunting of rhinos is increasing.





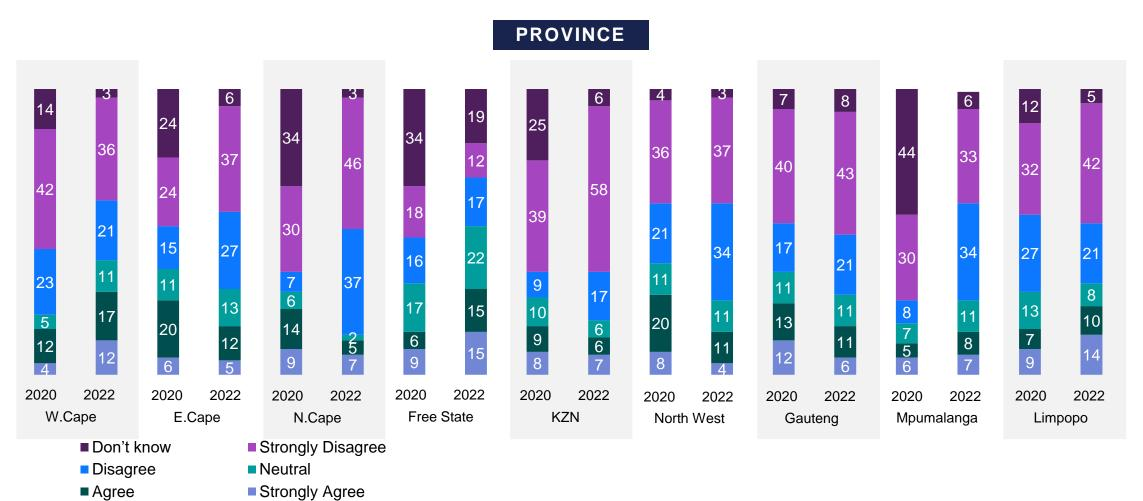




Sample Size	2020	2022
N	40,672,411	42,557,323
n	3 599	3 599

TROPHY HUNTING OF RHINOS (2/2)

Support for hunting of rhinos is highest in the Free State and Western Cape.





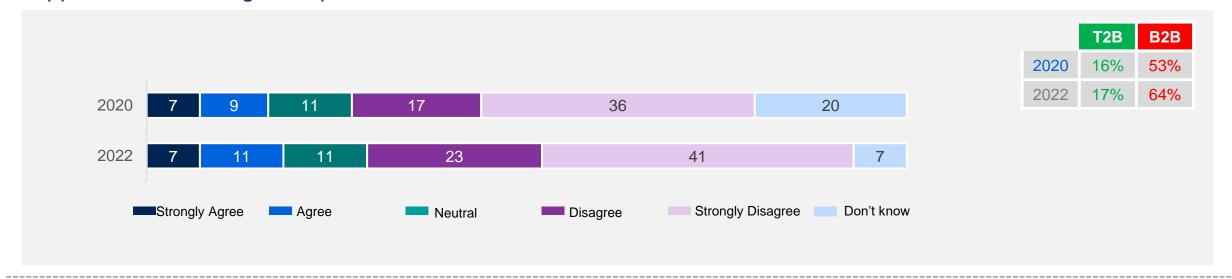
TROPHY HUNTING OF LEOPARDS (1/2)

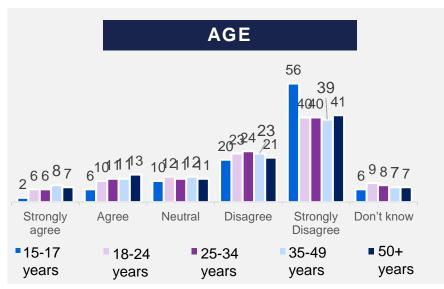
 Sample Size
 2020
 2022

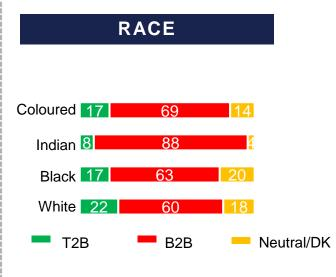
 N
 40,672,411
 42,557,323

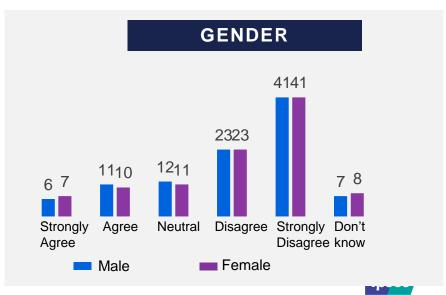
 n
 3,599
 3,599

Opposition to hunting of leopards has also increased in 2022.









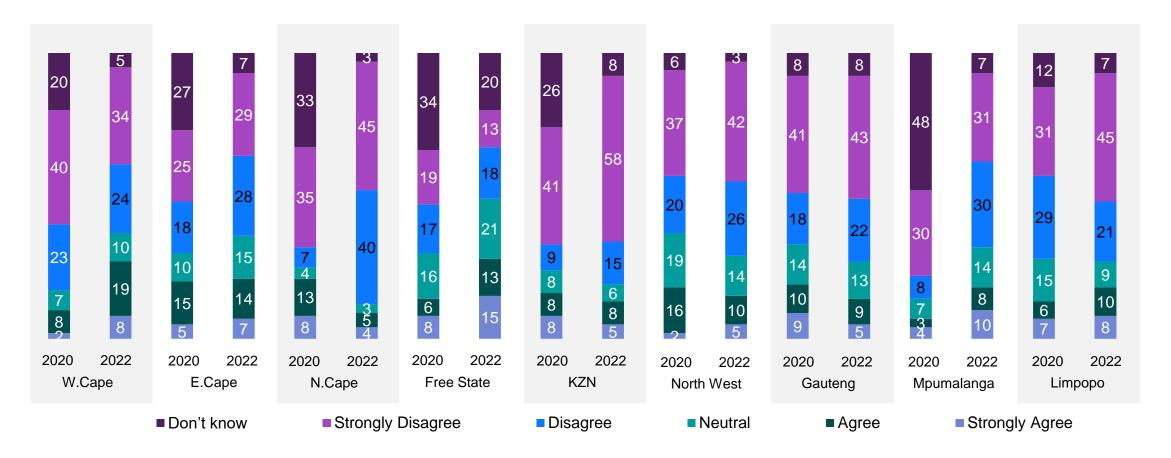
TROPHY HUNTING OF LEOPARDS (2/2)

 Sample Size
 2020
 2022

 N
 40,672,411
 42,557,323

 n
 3,599
 3,599

PROVINCE





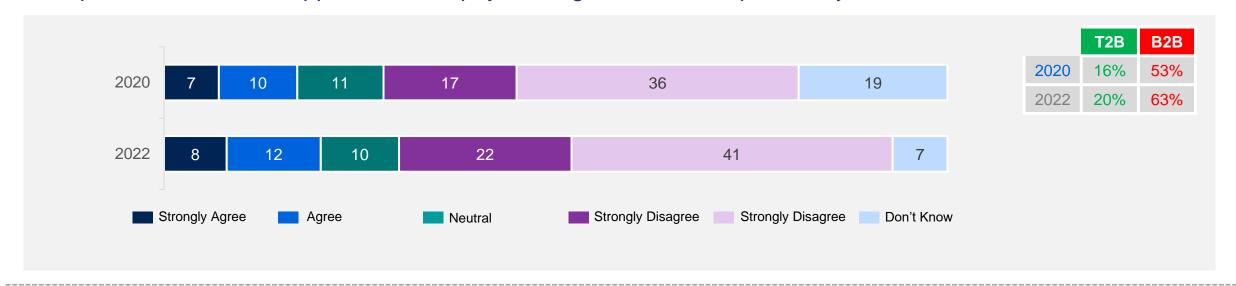
TROPHY HUNTING OF LIONS (1/2)

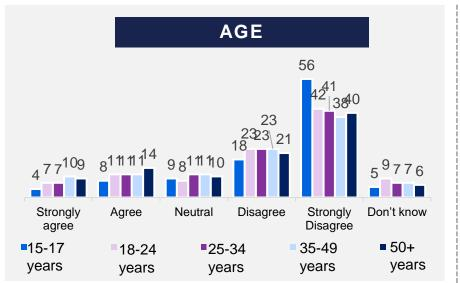
 Sample Size
 2020
 2022

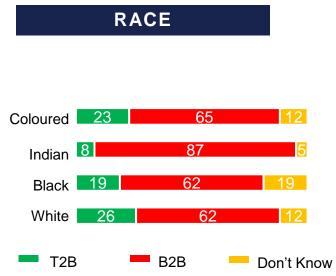
 N
 40,672,411
 42,557,323

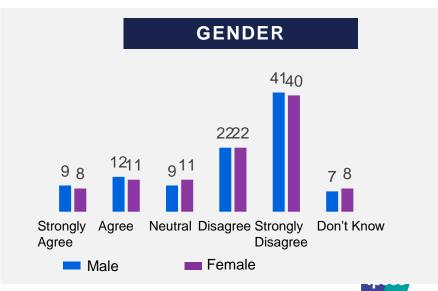
 n
 3,599
 3,599

Ten percent increase in opposition to trophy hunting of lions in the past two years.









Sample Size	2020	2022
N	40,672,411	42,557,323
n	3 599	3 599

TROPHY HUNTING OF LIONS (2/2)

Support for trophy hunting of lions is highest in the Western Cape and Free State.

PROVINCE

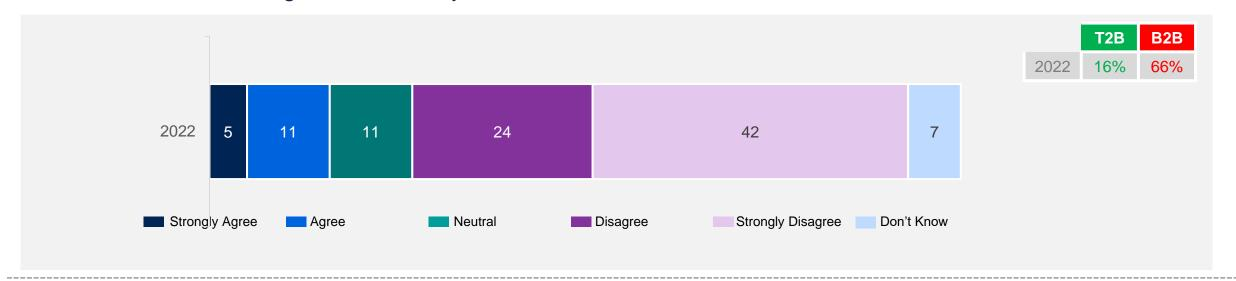


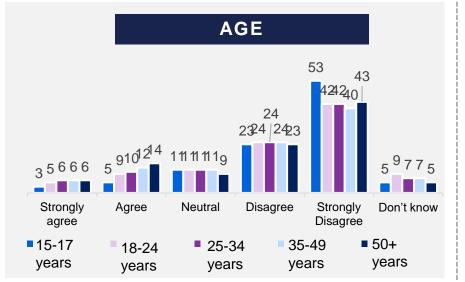
- Strongly Disagree
- Disagree
- Neutral

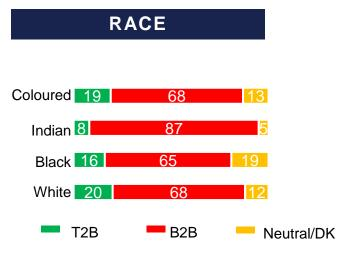


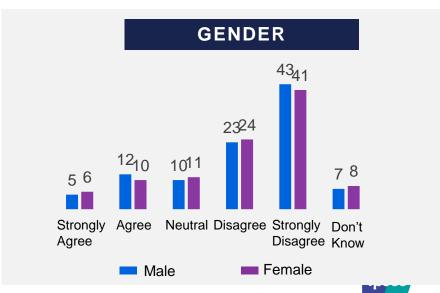
TROPHY HUNTING OF HIPPOS (1/2)

Results across the two genders are very consistent.







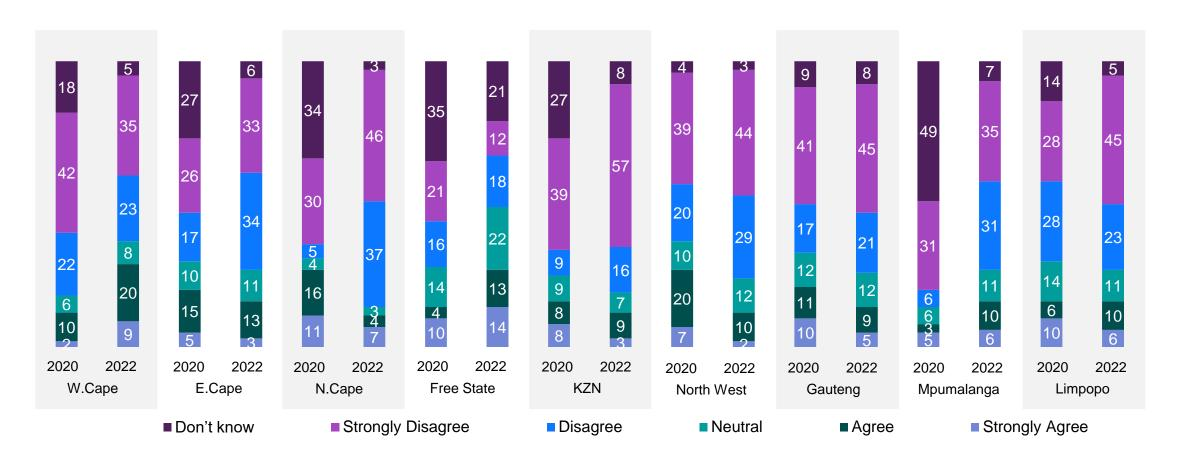


Sample Size	2020	2022
N	40,672,411	42,557,323
n	3 500	3 500

TROPHY HUNTING OF HIPPOS (2/2)

Trophy hunting of hippos measured among the highest opposition levels, after hunting of giraffe.

PROVINCE





PERCEPTIONS OF CANNED LION HUNTING



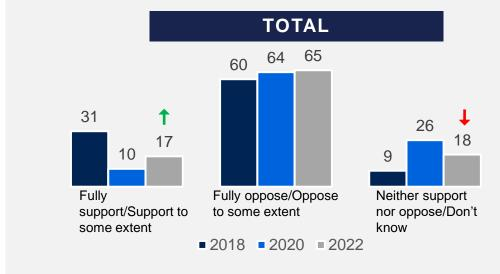


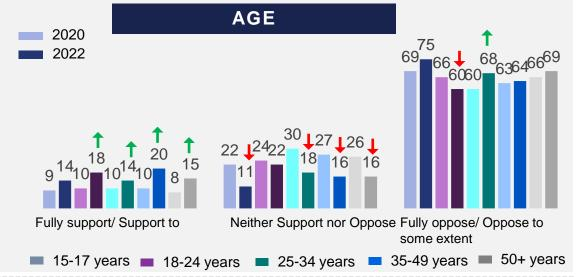
Sample Size 2018 2020 2022 N N/A 40,672,411 42,557,323 n 1,264 3,599 3,599

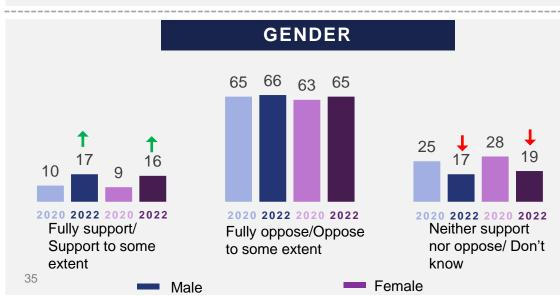
SUPPORT/OPPOSE CANNED LION HUNTING

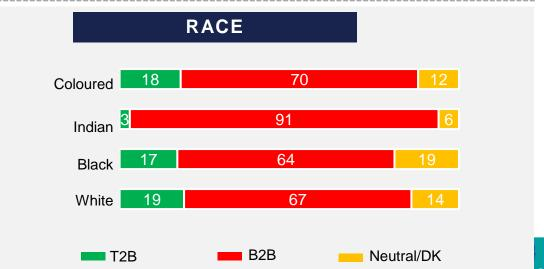
↑ Usignificantly higher/ lower than previous wave at a 95% confidence level

Huge opposition to canned lion hunting and other forms of hunting among the Indian community.





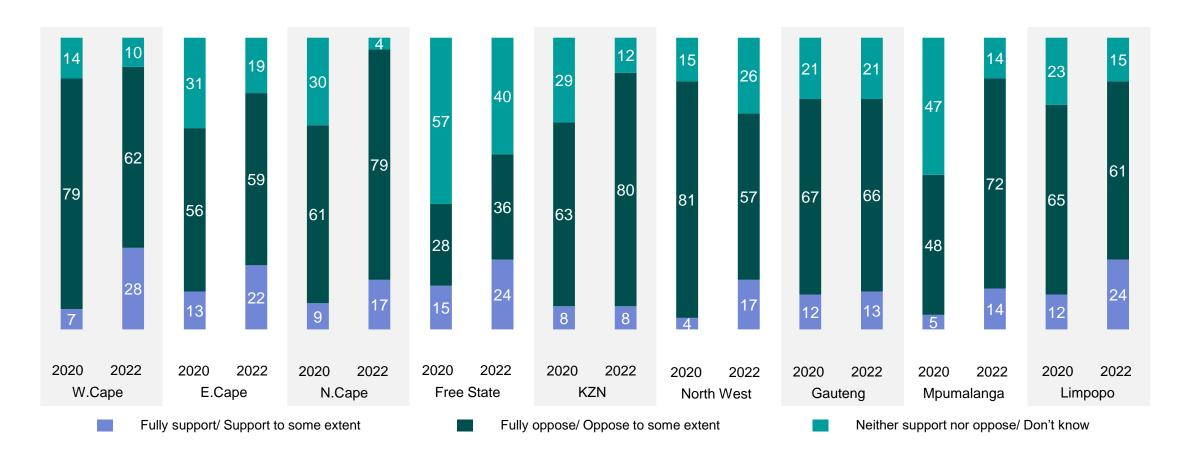




Sample Size	2020	2022
N	40,672,411	42,557,323
n	3.599	3.599

SUPPORT/OPPOSE CANNED LION HUNTING

PROVINCE





PERCEPTIONS OF EXPORT HUNTING QUOTAS

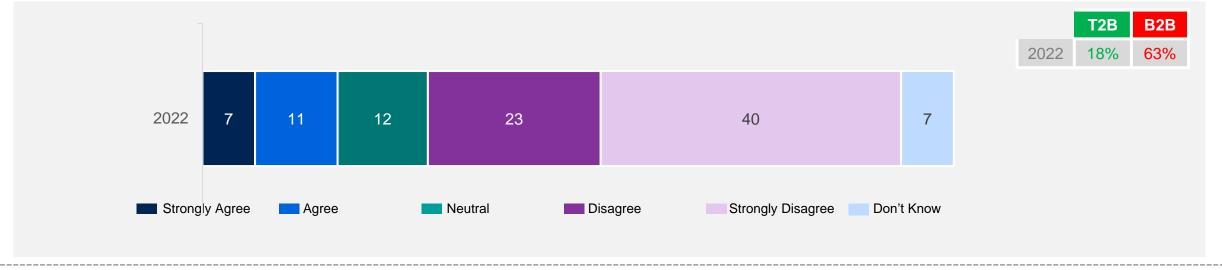


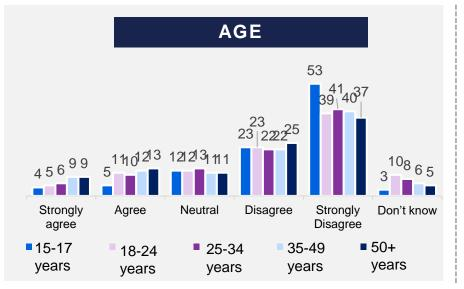


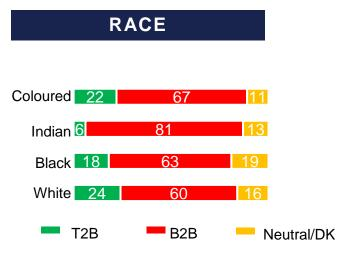
EXPORT HUNTING QUOTAS OF ELEPHANTS (1/2)

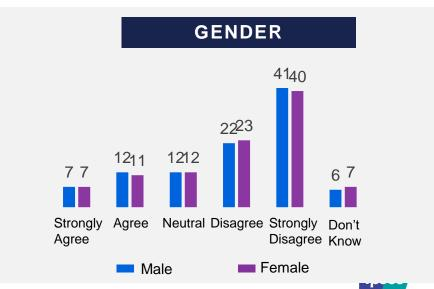


Consistently higher opposition to hunting for all animals measured.



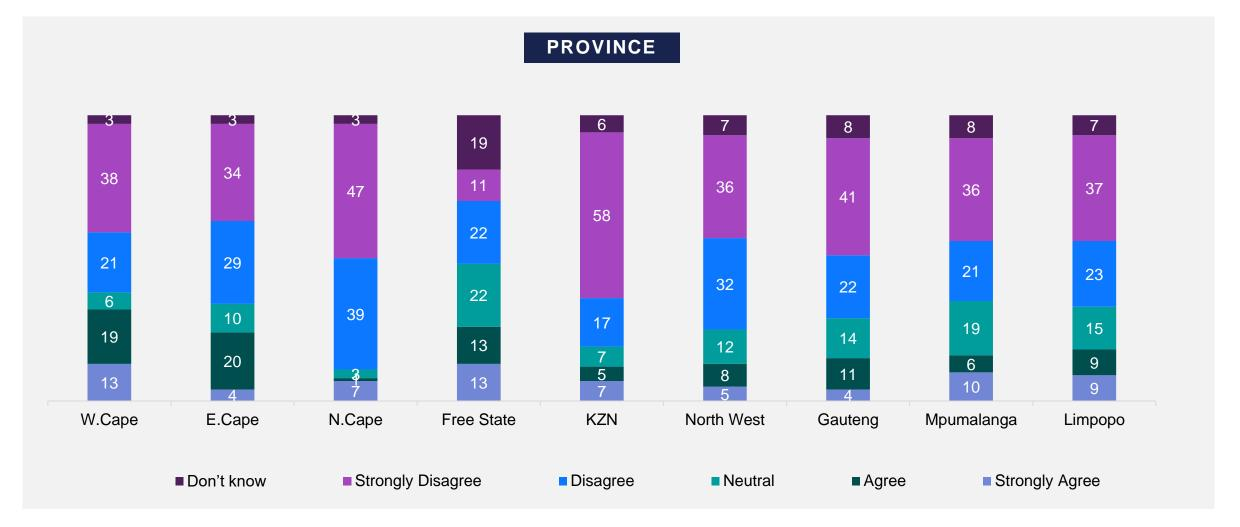






EXPORT HUNTING QUOTAS OF ELEPHANTS (2/2)



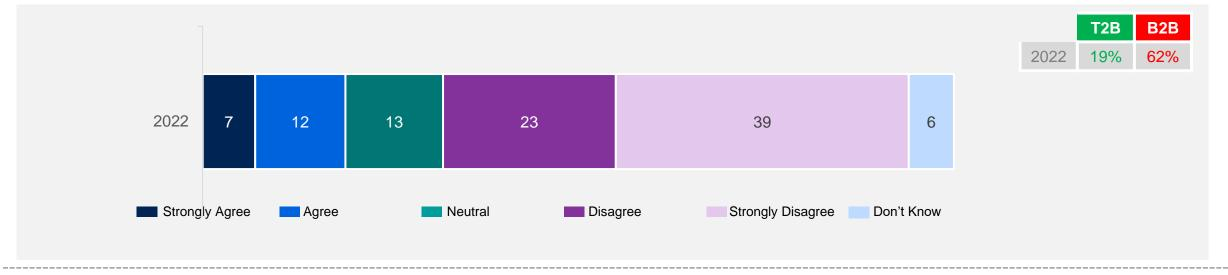


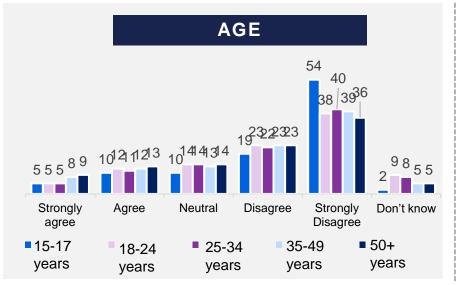


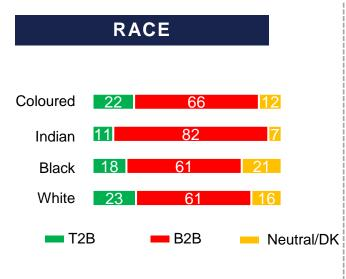
EXPORT HUNTING QUOTAS OF BLACK RHINOS (1/2)

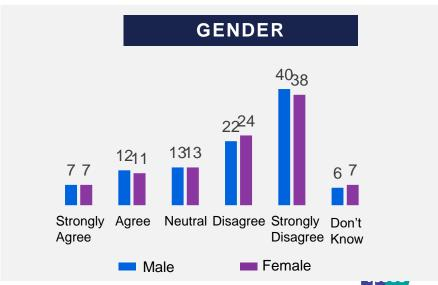


Consistently higher opposition to hunting for all animals measured.



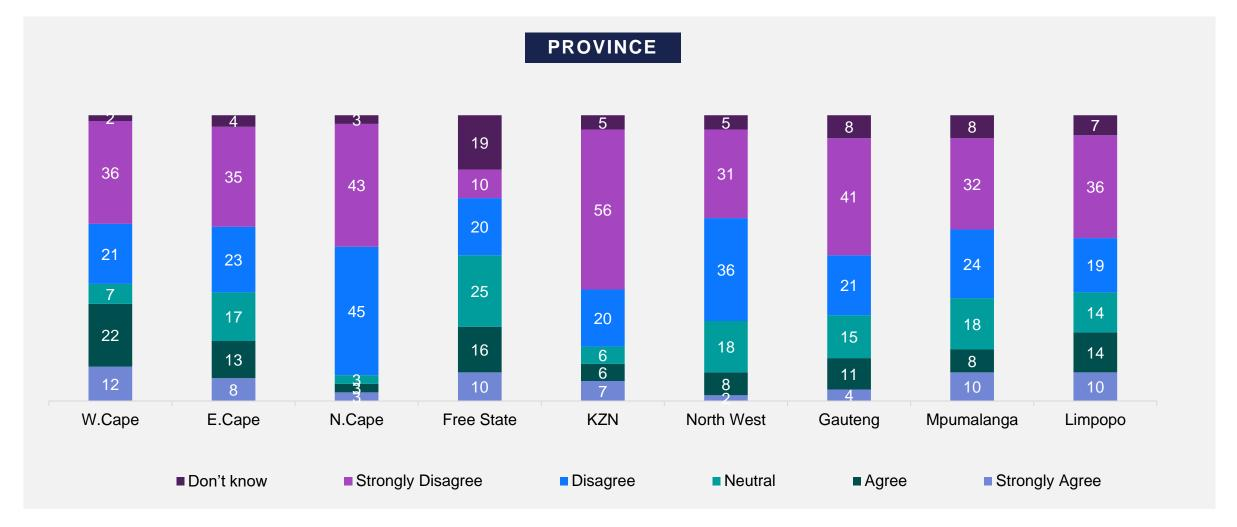






EXPORT HUNTING QUOTAS OF BLACK RHINOS (2/2)



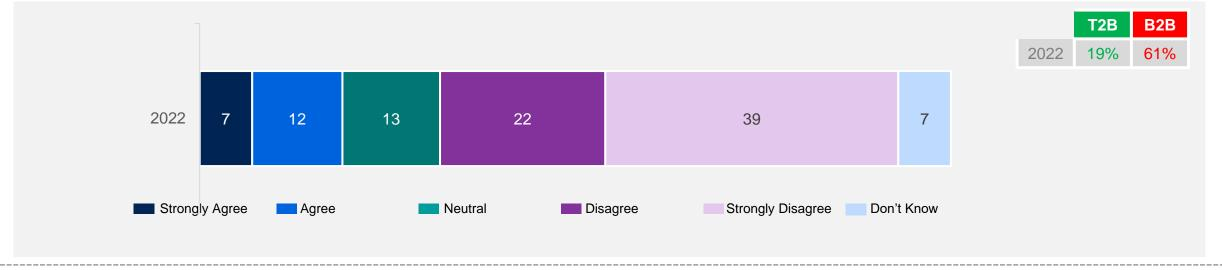


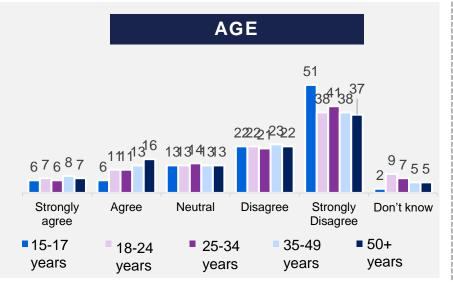


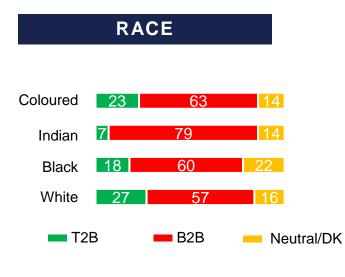
EXPORT HUNTING QUOTAS OF LEOPARDS (1/2)

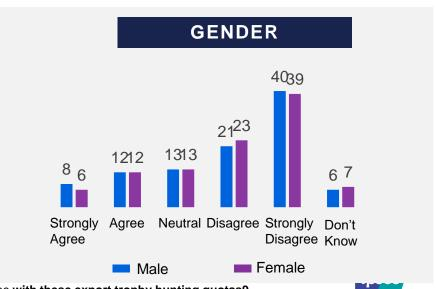


Consistently higher opposition to hunting for all animals measured.

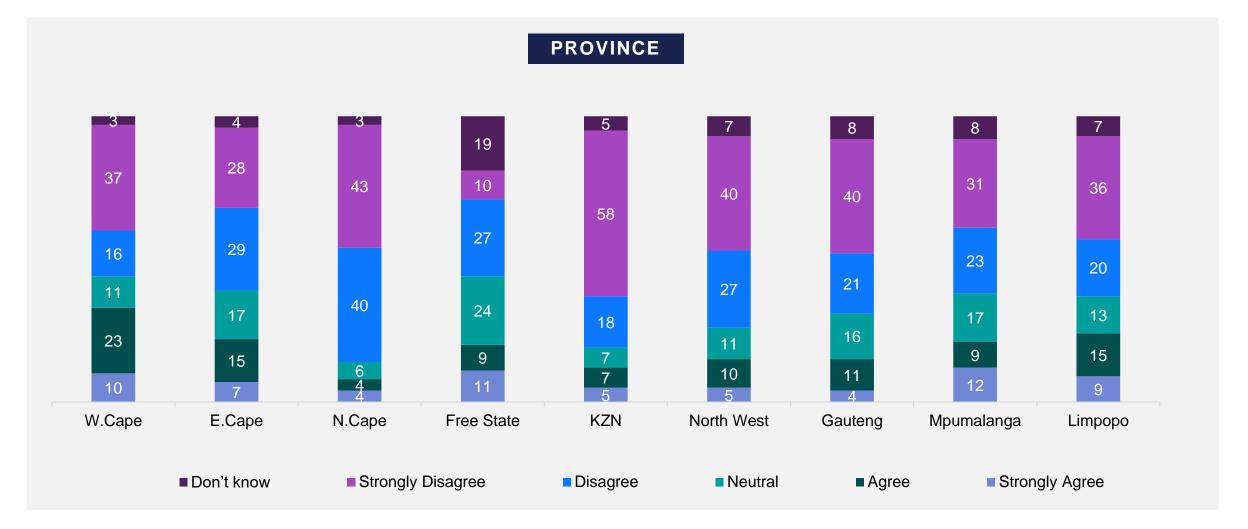








EXPORT HUNTING QUOTAS OF LEOPARDS (2/2)





CONCLUSIONS





CONCLUSIONS

Trophy hunting overall	Opposition to trophy hunting continues to grow, with a 4 percentage point increase in opposition to trophy hunting overall, taking opposition levels (those who fully oppose or oppose to some extent) among the South African adult population to 68%. Opposition to trophy hunting is more marked among the youngest age group (15-17 year-olds), with a bottom two box) (B2B - fully oppose/oppose to some extent) score of 79%, compared to 68% of 25-34 year-olds. This trend is consistent across all results.
Canned lion hunting overall	Opposition to canned lion hunting increased slightly to 65%, indicating that the majority of South Africans remain firmly opposed to the practice. Whilst there was a significant increase in support of canned lion hunting over the past two years, the overall four-year trend remains strongly negative (down from 31% to 17%).
Trophy hunting of elephant, rhino, leopard, lion and hippo	Opposition levels to trophy hunting of these animals is fairly similar, with the greatest objection to the hunting of hippo (66% B2B). Opposition to trophy hunting of all these animals has increased significantly over the past two years.
	In terms of gender, males and females appear to be equally opposed to all forms of trophy hunting and canned lion hunting.
Trophy hunting of giraffe	Two-thirds of South Africans oppose the trophy hunting of giraffe (67%), compared to 60% in 2020.
Trophy hunting of black rhino	Although opposition to this type of hunting has increased, as has been the case for all other forms of trophy hunting, these results have recorded the smallest increase, moving from 59% in 2020 to 64% in 2022.
Trophy hunting quotas	Despite strong opposition to trophy hunting overall, opposition is marginally lower when it comes to the idea of export trophy hunting quotas.

